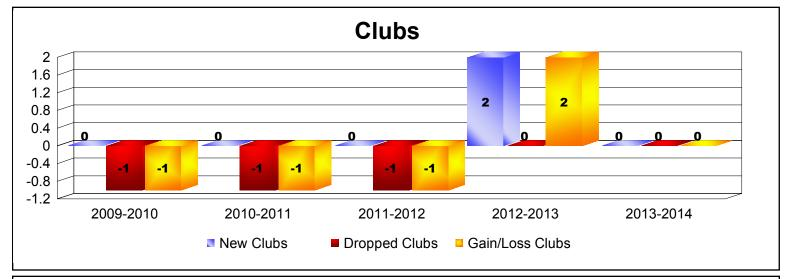
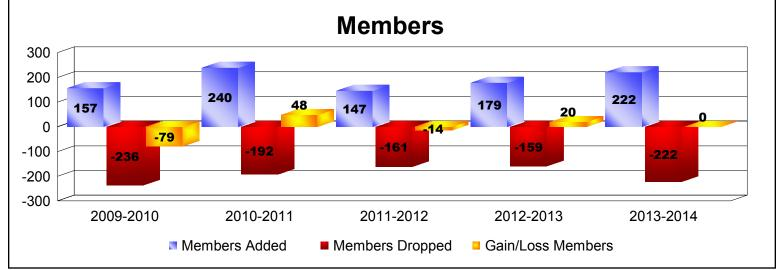
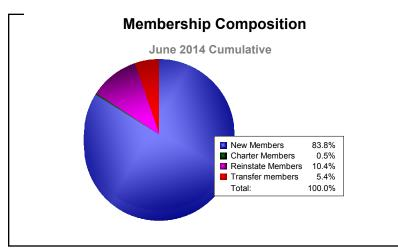
District 4 C3

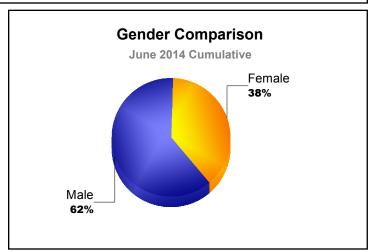
As of June 2014 Cumulative

Year	New Clubs	Dropped Clubs	Gain/ Loss Clubs	New Members	Charter Members	Reinstate Members	Transfer Members	Total Member Added	Total Members Dropped	Gain/ Loss Members
2009-2010	0	-1	-1	135	0	15	7	157	-236	-79
2010-2011	0	-1	-1	212	0	22	6	240	-192	48
2011-2012	0	-1	-1	131	0	7	9	147	-161	-14
2012-2013	2	0	2	108	51	9	11	179	-159	20
2013-2014	0	0	0	186	1	23	12	222	-222	0
Average	0	-1	0	154	10	15	9	189	-194	-5









MBR0065 Page 1 of 1 9/2/2014 12:28:17PM